

ODP Update

ISAC

February 17, 2021



Governor's Budget FY 2021-22: ODP Initiatives

Waiting List Initiative

\$13.9M for 732 individuals with ID/A from the emergency waitlist into the Community Living Waiver and 100 individuals with unanticipated emergencies into the Consolidated Waiver

(includes capacity for diversion and transition of 20 children with medical complexities from congregate care in the Community Living Waiver and 20 in the Consolidated Waiver)

Incentive Payments for Transition from Residential Services to Lifesharing and Supported Living

\$828,000 for new outcome-based incentive to encourage expansion of new models of independent living, limit growth of 24-hour residential services, and reduce overall costs of residential services.



Community Participation Supports and Transportation Trip Financial Support

- Enhanced fee-schedule rates for the period from January 1, 2021 thru June 30, 2021
 - Rates live in HCSIS 2/9/2021
 - Communication on ISP adjustments
 - Public comment period anticipated mid-late March
- Potential reimbursement of allowable fixed costs.
 - Instructions for application anticipated Mid-March



Managing the Impact of Temporary Enhanced Rates on ISPs and Annual Fiscal Limits

No one should lose even a unit of service because of the temporary rate enhancement

- If temporary enhanced rates put an ISP budget total over the respective waiver cap, ISP teams should review current utilization and adjust services accordingly in an attempt to bring the ISP budget within the cap
- When it is determined that, due to underutilization, service units can be reduced after completing a service utilization review; ISP Team Meeting should occur to ensure individuals, families, and providers are aware and agree with any changes to the ISP.
- If an individual or family does not agree, the SC should request a cap exception by submitting the request to the Administrative Entity, using the existing process.



ODP Electronic Visit Verification (EVV) Update

- DHS went live with EVV on January 1, 2021
- PROMISe Claims require an accurate, matching EVV record to generate a payment
- DHS and ODP are monitoring billing activity closely and reaching out to providers with technical assistance

ODP							
ESC	Description	Count	Percentage				
925	EVV VISIT VERIFIED	22,060	76.39%				
	UNITS BILLED EXCEED UNITS						
927	VERIFIED IN EVV	1,829	6.33%				
928	EVV VISIT NOT FOUND	4,991	17.28%				
Total Count		28,880	100.00%				

As of 2/12/2012



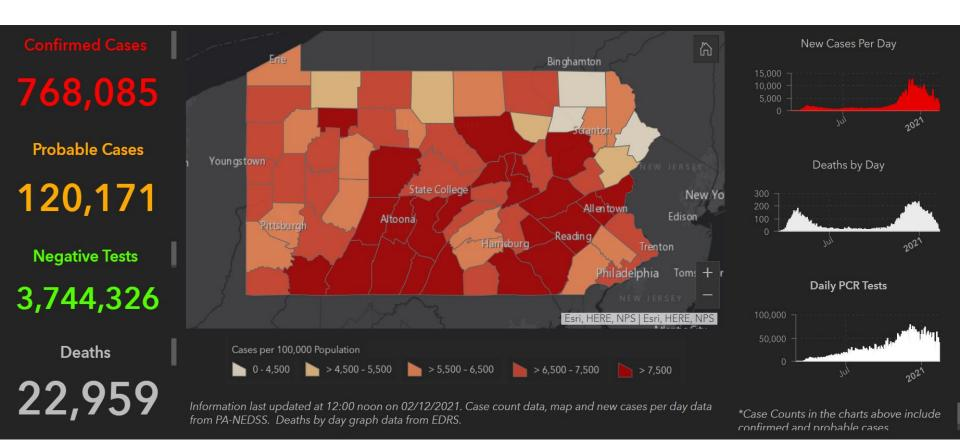
World Cases: 107,905,947

World Deaths: 2,371,502

United States Cases:27,397,925 United States Deaths: 475,721

As of 2/12/2021

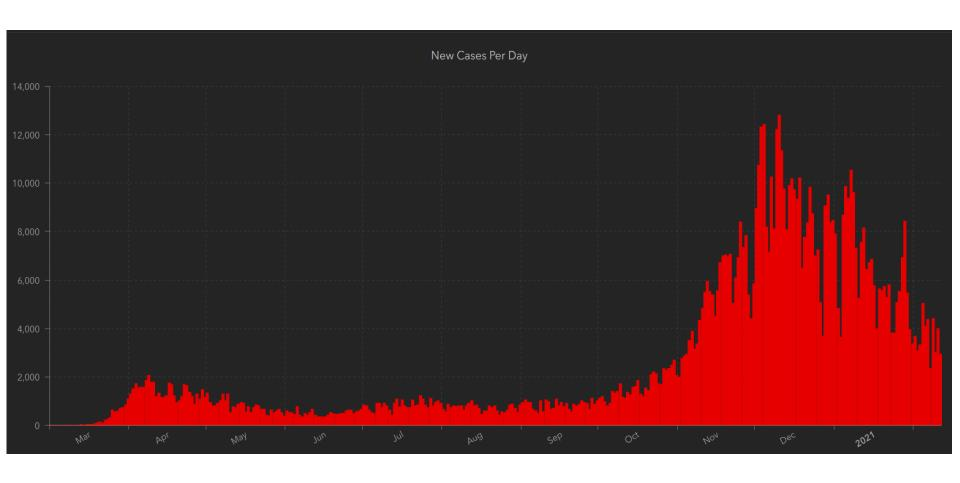




https://www.health.pa.gov/topics/disease/coronavirus/Pages/Cases.aspx

As of 2/12/2021





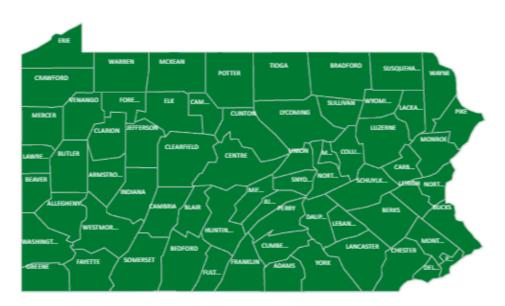
https://www.health.pa.gov/topics/disease/coronavirus/Pages/Cases.aspx





COVID-19 Early Warning Monitoring System Dashboard

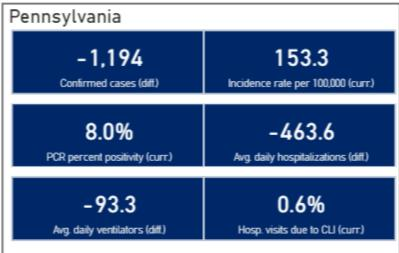
Updated on 2/12/2021



For detailed county progress hover over the metric.

Select a county or multiple counties (CTRL+click) in the map to filter the table.





diff. - difference between the most recent 7-day period and the previous 7-day period.

curr. - most recent 7-day period

Most recent 7-day period: February 5-February 11
Previous 7-day period: January 29-February 4

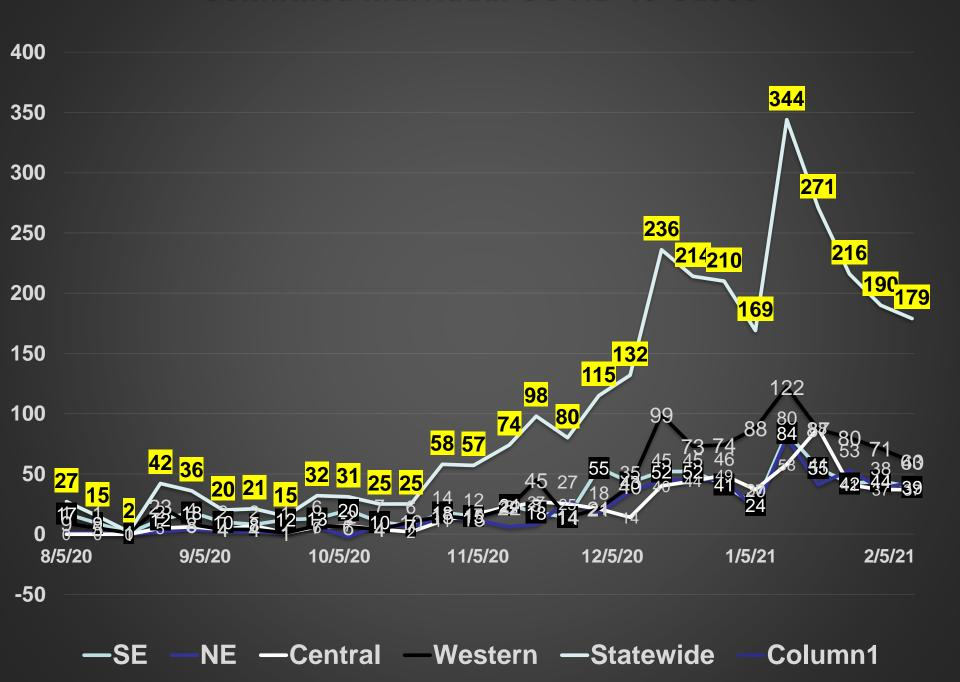


Cumulative COVID-19 Data ID/A Community System Including Private ICFs

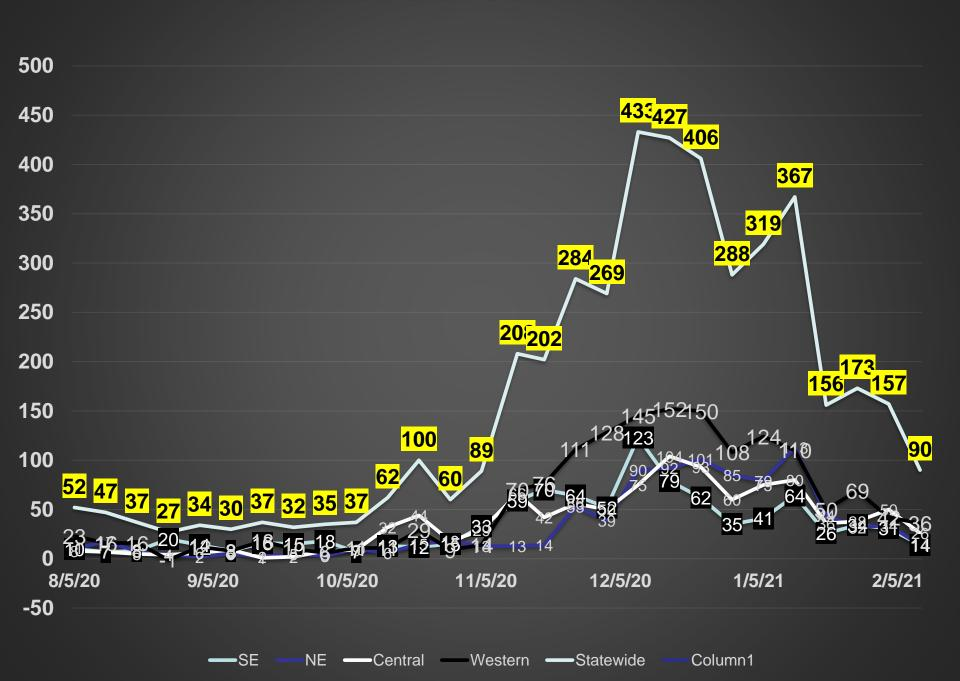
(data extraction 2/10/2021)

	Inc	Staff		
ODP Region	COVID-19 Confirmed	Tested Negative	Deaths	COVID-19 Confirmed
Southeast	1,574	708	117	1,924
Northeast	693	361	29	1,088
Central	692	313	28	1,103
Western	1107	823	68	1,758
Statewide Total	4,066	2,205	242	5,873

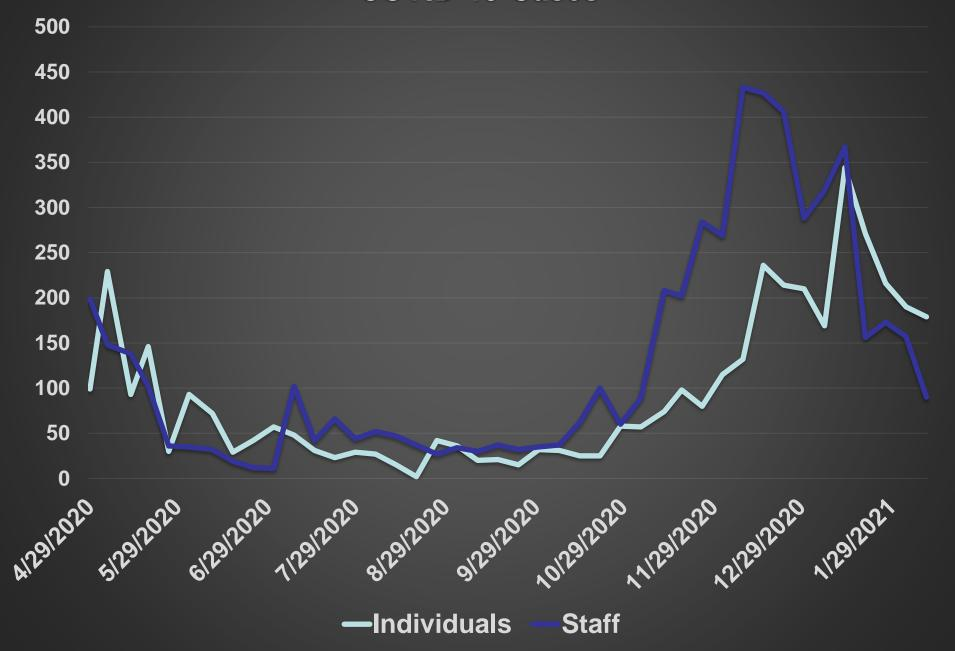
Confirmed Individual COVID-19 Cases



Confirmed Staff COVID-19 Cases



Statewide Confirmed Individual and Staff COVID-19 Cases





Morbidity and Mortality Weekly Report (*MMWR*)

CDC









Maximizing Fit for Cloth and Medical Procedure Masks to Improve Performance and Reduce SARS-CoV-2 Transmission and Exposure, 2021

Early Release / February 10, 2021 / 70

John T. Brooks, MD¹; Donald H. Beezhold, PhD²; John D. Noti, PhD²; Jayme P. Coyle, PhD²; Raymond C. Derk, MS²; Francoise M. Blachere, MS²; William G. Lindsley, PhD² (<u>View author affiliations</u>)

Maximizing Fit for Cloth and Medical Procedure Masks to Improve Performance and Reduce SARS-CoV-2 Transmission and Exposure, 2021 | MMWR (cdc.gov)



Wearing a mask that fits tightly to your face can help limit spread of the virus that causes COVID-19

In lab tests with dummies, exposure to potentially infectious aerosols decreased by about 95% when they both wore tightly fitted masks



Cloth mask over medical procedure mask



Medical procedure mask with knotted ear loops and tucked-in sides Other effective options to improve fit include:



Mask fitter



Nylon covering over mask

CDC.GOV

bit.ly/MMWR21021

MMWR



COVID-19 Vaccinations in the United States

70,057,800

Total Doses Delivered

Total Doses Administered

52,884,356

Number of People Receiving 1 or More Doses

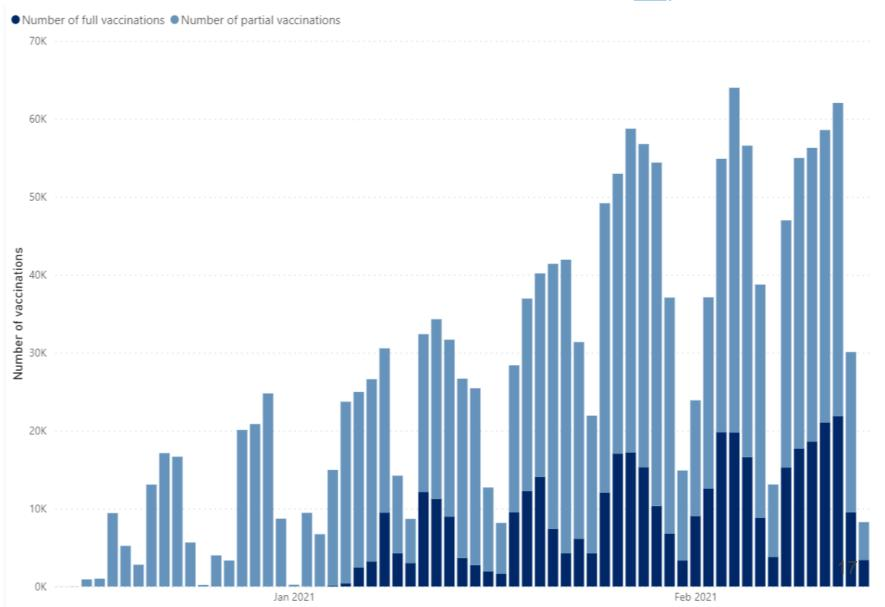
38,292,270

Number of People Receiving 2 Doses

14,077,440

CDC | Data as of: Feb 14 2021 6:00am ET | Posted: Feb 14 2021 12:26PM ET







COVID-19 Interim Vaccination Plan Prioritization

Version: Jan 19, 2021

Phase 1A

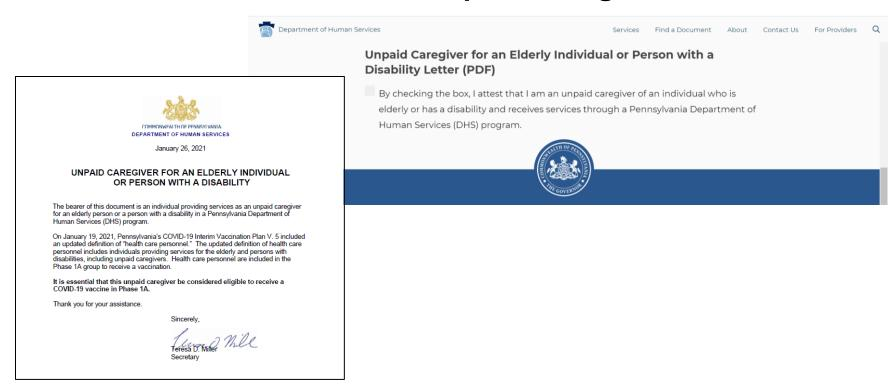
- Long Term Care Facilities: Residents and staff of community group homes and ICFs
- Healthcare Personnel: All DSPs supporting individuals through face-to-face service provision outside of an ICF or 6400 setting are included in Phase 1A;
- Healthcare Personnel: individuals providing services for the elderly and persons with disabilities including unpaid caregivers

Phase 1B

- Individuals receiving home and community-based services
 - Office of Developmental Programs Home and Community-Based Services



Available Documentation for Unpaid Caregivers



https://www.dhs.pa.gov/coronavirus/Pages/COVID19-PROVIDER-RESOURCES.aspx



PA DHS Pharmacy Partnership with Rite Aid

- 1. Push-in to all large facilities (50+ residents)
- 2. Community clinics for LTCF population
 - 78 clinics at 61 host locations (primarily ODP licensed prevocational and adult training center facilities)
 - Feb 8-9th 2,280 doses administered
 - Feb 8-19th for dose 1
 - 1800 facilities est. 7000 people vaccinated
- 3. Push-in to small facilities with residents that cannot attend community clinics
 - 270 ODP facilities identified
 - Outreach occurring currently from regional offices



DHS Facility Staff and Residents Vaccinated though DHS Pharmacy Partnership

2/15/2021						
						Grand
Program	Facilities	Vaccine	Facilities	Vaccine	Grand Total	Total
Office	Administered	Administered	Scheduled	Scheduled	Facilities	Shots
ODP	1,508	4,911	107	827	1,615	5,738
OLTL	81	3,505	33	1,920	114	5,425
OMHSAS	25	1,354	12	944	37	2,298
DHS	1,614	9,770	152	3,691	1,766	13,461



Vaccine Hesitancy

- Wide variation reported from providers
- Hesitancy largely reported among staff, not participants
- Strategies shared with ODP
 - Town halls
 - "Office hours"
 - Financial incentives
 - Social media campaigns
 - Messages from trusted leaders (within organization, external, faith based, black physicians group, etc)

Pa.gov\covid\



